



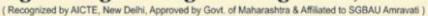
Metric No. 5.2.1

Percentage of placement of outgoing students and students progressing to higher education during the last five years

P.R. Pote Patil College of Engineering & Management, Amravati Self-Study Report



P. R. Pote Patil Edu. & Welf. Trust's Group of Institutions, College of Engineering & Management, Amravati



Pote Estate, Pote Patil Road, Amravati - 444602

Certified By : ISO3001 & ISO14001

Ph. No. +91-721-2970110

Email: principal@prpotepatilengg.ac.in Web: www.prpotepatilengg.ac.in

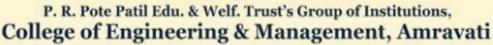
5.2.1 Average percentage of placement of outgoing students during the last five years

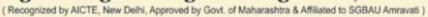
Sr.	Academic			
no.	Year	No. of Students placed	Percentage(%)	Web link
1	2021-2022	468	78.32%	View Document
2	2020-2021	203	31.86%	View Document
3	2019-2020	351	60.41%	View Document
4	2018-2019	349	70.23%	View Document
5	2017-208	364	66.06%	View Document

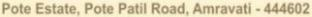
AMPANAS

P. R. Pote (Patil) College of Engineering & Management









Certified By : ISO3001 & ISO14001

Ph. No. +91-721-2970110

Email: principal@prpotepatilengg.ac.in Web: www.prpotepatilengg.ac.i

5.2.1 Average percentage of placement of outgoing students during the last five years

Sr. no.	Academic Year	No. of Students Enrolled for Higher Education
1	2021-2022	09
2	2020-2021	14
3	2019-2020	00
4	2018-2019	05
5	2017-2018	00

Gode-1107 AMPANAS

P.R. Pote (Patil) College of Engineering & Management